

Data-Driven Digital Equity Planning and Implementation

August 21, 2024 Kyla Williams Tate Director of Digital Equity



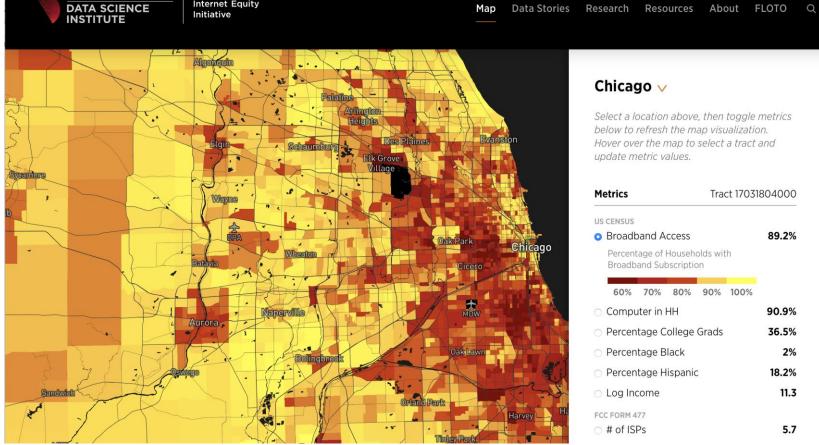
Digital Equity Action Plan Strategy

Deep Research and Best Practice Review ╋ Recruit a guiding team of digital equity champions +Create a community-based survey focused on resident voice +**Community Conversations** +Interviews with Stakeholders and Subject Matter Experts +Data Analysis and Synthesis = The Inaugural Digital Equity Plan for Cook County



Internet Equity Initiative Map

More than half of the least connected communities in Cook County are in South Suburbs.



THE UNIVERSITY OF CHICAGO

Internet Equity

Chicago 🗸

Select a location above, then toggle metrics below to refresh the map visualization. Hover over the map to select a tract and update metric values.

Metrics Tract 1703			1804000		
US CENSUS					
 Broadb 	band A	ccess			89.2%
	· · · · · · · · · · · · · · · · · · ·	Househoscriptic		th	
60%	70%	80%	90%	100%	
O Compi	uter in	НН			90.9%
 Percen 	tage C	ollege	Grads		36.5%
 Percen 	tage B	lack			2%
 Percen 	tage H	ispanio	:		18.2%
O Log Ind	come				11.3
FCC FORM 4	77				
# of IS	Ps				5.7



Digital Equity Guiding Team



Start near. Go far.

& DEVELO
























Hyper-Local and Equitable Approach















Data Collection

Survey Summary as of July 24th

Overall Surveys	10 507
	12,587
Completed Surveys w/ Any Valid Zip Code	9,475
Cook County Surveys (including Chicago)	6,277
Suburban Cook County Surveys (excludes Chicago)	3,664
Cleaned Suburban Cook County Surveys	3,179
Suburban Cook County Priority Areas	1,412
All Suburban Cook County Spanish Language Surveys	311
Priority Area Suburban Cook County Spanish Survey	188

Community Conversation Overview

- We hosted ten 2-hour, in-person sessions across suburban Cook County and 2 virtual
- We received 223 completed community conversation worksheets from participants
 - 0 62 in Spanish
 - 0 161 in English
- Host locations across the South, West, and Northwest sides of the County



Resident Voice

"Internet access is becoming a necessity of citizenship. No one should be without it."

"There's a lot of uninformed changes to prices and they continue to get higher every time. It is a hassle to try to fix any issue because of time they take to answer and to listen to you if they do answer."

"We pay too much AND service is inconsistent / goes out frequently."

"Que sea más accesible y si es posible gratis para todas las familias que sus hijos van a la escuela ."

"The only reason I am lucky to have recently gotten access to internet, is because of the help I have received as a student. With school, job interviews, opportunity applications, etc being done mostly online, I am not sure what I would have done with out access to the internet"





Digital Equity Action Plan



Precessinge. Toni Preckwinkle Cook County Board President

Cook County DIGITAL EQUITY ACTION PLAN

October 2023

Structure of this Plan

The following sections of this plan comprise four digital equity cornerstones built from what we heard from Cook County residents in the summer 2023 engagement process.

Access

Ensure that all residents can afford highquality internet and devices, and can access tools and support to use them.

Confidence

Ensure that residents have the skills and comfort to navigate and use the internet to meet their needs and improve quality of life.

Safety

Ensure residents feel safe and secure in digital environments and can protect themselves online.

Infrastructure

Ensure that Cook County has sufficient physical infrastructure (conduit, cables, towers, and data centers) to support healthy, robust internet service for all.

proposes a set of IMPACT solutions to be is designed to be impactful right now and in the undertaken through collaborations between long term, to address the intersection of diverse Cook County government and regional partners. community needs, and to lay the groundwork for These solutions, programs, and ideas are drawn long-term success. We look forward to hearing from everything we heard in our Community ideas for collaboration and partnership with you Conversations and surveys, as well as input from to make these proposals a reality.

For each of these cornerstones, the plan leaders across the county. Each of these solutions

IMPACT SOLUTION

Innovative

Replication of a successful model or new model that meets the needs of County residents and builds equity.



Defined metrics to track, qualify, quantify, and "storify" progress based on agreedupon impact goals

Purposeful

Activities that are intentional, useful, relevant, and specific, with a vision of the change we want to see.

Actionable

Mindset, attitude, or strategy focused on taking practical steps to change course or improve circumstances.

Joining forces and working collectively toward shared goals or objectives.

Collaborative

ſimely

Activities meet current, demonstrated needs and create strategic pathways for bigger goals.

29



Measuring Impact

Solutions

Asset Mapping

	Accessibility	
Low-Cost and Subsidized Internet Plans	Expand Public Wi-Fi	High-Quality Device Access
	Confidence	
Digital Navigator Corps Partnership	Supporting the Workforce of the Future	Build the Learning Ecosystem
	Safety	
Digital Safety Helplines and Community Helpdesks	Safety and Security Awareness	Digital Safety Threat Communications
	Infrastructure	
Infrastructure	Advocate for Accountability for Service Providers on	County-Wide Broadband

Providers on

Price and Performance Infrastructure Plan

DEAC Dashboard: Through June 2024

Compudopt

Accessibility

571 Devices Distributed

6,742 Computer lab users

Confidence

110 Training Workshops

421 Individuals trained

Safety 103 Training Workshop

985 Individuals trained

Infrastructure

724 High-Touch BEAD Engagements

1,323 Light-Touch BEAD Engagements



Engagement

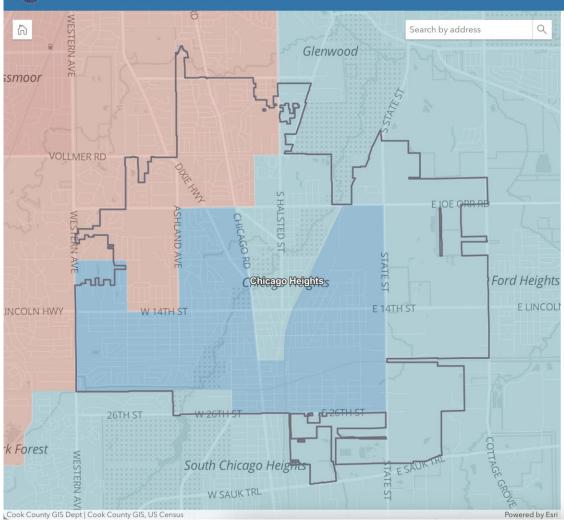
3,179 Completed Surveys

803 Conversations with community members

26 Outreach Events

Cook County Digital Equity Map

🚱 Cook County Digital Equity Map



Home Call-to-Action Map 🛪

Chicago Heights 🗸

Select a location above, then toggle metrics below to refresh the map visualization

Metrics

Digital Equity Score

The score measures how well communities can access digital technology based on their social and economic conditions. It ranges from 0 to 100, with 100 indicating the highest level of digital equity. The score is calculated using demographic and socioeconomic factors from the United States Census that you can view individually below.

28

66.31% 11.35%

65.45%

13.93%

10.38%

≥1.00	>35.00	>48.00	>63.00

US Census
Internet Access
O Broadband Access
O Cellular Data Internet Access
Devices
O Computer In Household
O Only Smartphone In Household
Disability
O People With A Disability
Education



Thank you!

Questions?

Kyla Williams Tate

Kyla.WilliamsTate@cookcountyil.gov



https://www.linkedin.com/in/kylawilliamstate/